#### IEI Integration Corp. (Stock Code : 3022)

4Q22 Earnings Conference

Mar 24, 2023



# Disclaimer

- IEI Integration's statements of its current expectations are forwardlooking statements subject to significant risks and uncertainties and actual results may differ materially from those contained in the forward-looking statements.
- Except as required by law, we undertake no obligation to update any forward-looking statement, whether as a result of new information, future events, or otherwise.



## **Income Statement (Consolidated)**

Amount: NT\$ Thousand

	2022Y	2021Y	YoY
Net Sales	7,942,415	6,243,509	27%
COGS	5,063,904	4,151,167	22%
Gross profit	2,878,511	2,092,342	38%
Gross margin	36%	34%	
Operating expenses	1,560,812	1,371,419	14%
Net operating income	1,317,699	720,923	83%
Operating margin	16%	12%	
Non-operating income & expenses	584,712	317,785	84%
Net income	1,491,332	865,580	72%
EPS (NT\$)	8.45	4.90	



## **Balance Sheet (Consolidated)**

#### Amount: NT\$ Thousand

	2022/12/31	2021/12/31			
Current assets	9,178,836	6,837,699			
Non-current assets	4,194,745	4,758,399			
Total assets	13,373,581	11,596,098			
Current liabilities	3,152,699	2,605,162			
Non-current liabilities	988,584	953,487			
Total liabilities	4,141,283	3,558,649			
Capital stock	1,765,978	1,765,978			
Additional paid-in capital	820,437	820,325			
Retained earnings	7,099,247	6,137,966			
Other equity interest	(453,579)	(687,892)			
Non-controlling interests	215	1,072			
Total equity	9,232,298	8,037,449			



## Financial Highlights (Consolidated)

Amount: NT\$ Thousand ; day

	2022/12/31	2021/12/31		
Cash and Cash equivalents				
Current financial assets at fair value through profit or loss	5,995,650	4,746,571		
Other financial assets				
Accounts Receivable	991,862	1,000,954		
Inventory	1,798,197	1,530,051		
Property, plant and equipment	1,312,659	1,209,310		
	2022Y	2021Y		
Days of Sales Outstanding	46	62		
Days on Hand	120	116		
Return on Equity	17.27%	11.07%		

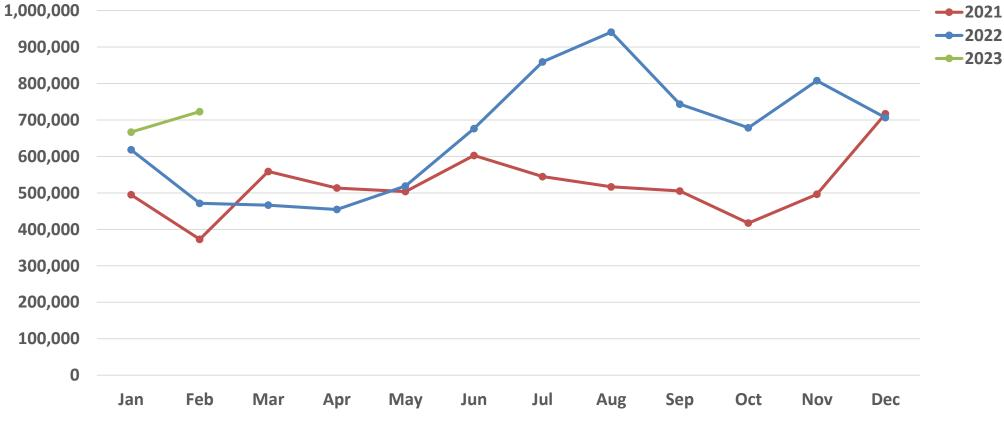


#### **Monthly Revenue (Consolidated)**

**iE**i

Amount: NT\$ Thousand

	Jan	Feb	Mar	1Q	Apr	May	Jun	2Q	Jul	Aug	Sep	3Q	Oct	Nov	Dec	4Q	YTD
2023	666,814	722,839															
2022	618,164	471,425	466,483	1,556,073	454,487	518,773	676,327	1,649,586	859,297	941,034	743,602	2,543,933	678,522	807,780	706,521	2,192,823	7,942,415
2021	494,980	372,770	558,842	1,426,592	513,413	503,746	602,623	1,619,782	544,689	516,569	505,231	1,566,489	417,331	496,134	717,181	1,630,646	6,243,509
YoY	25%	26%	-17%	<b>9</b> %	-11%	3%	12%	2%	<b>58</b> %	82%	47%	62%	<b>63</b> %	<b>63</b> %	-1%	34%	27%



<sup>@2022</sup> IEI Integration Corp. CONFIDENTIAL. ALL RIGHTS RESERVED

### **Quarterly Revenue & Gross Margin**

37% 37% 37% 36% 36% 36% 35% 20 34% 34% 29% 15 25.44 21.93 10 17.68 16.32 16.31 16.50 16.20 15.66 15.56 15.39 14.27 10.08 5 2020Q1 2020Q2 2020Q3 2020Q4 2021Q1 2021Q2 2021Q3 2021Q4 2022Q1 2022Q2 2022Q3 2022Q4 Sales (Consolidated) ----Gross margin (%)

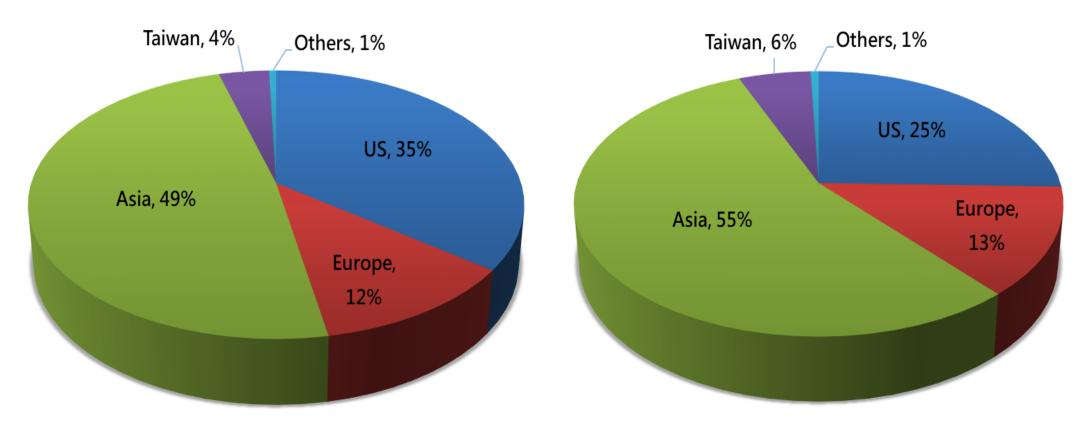
Amount: NT\$ 100 million

**IEI**。

#### **Revenue by Region**

2022 Y

2021 Y



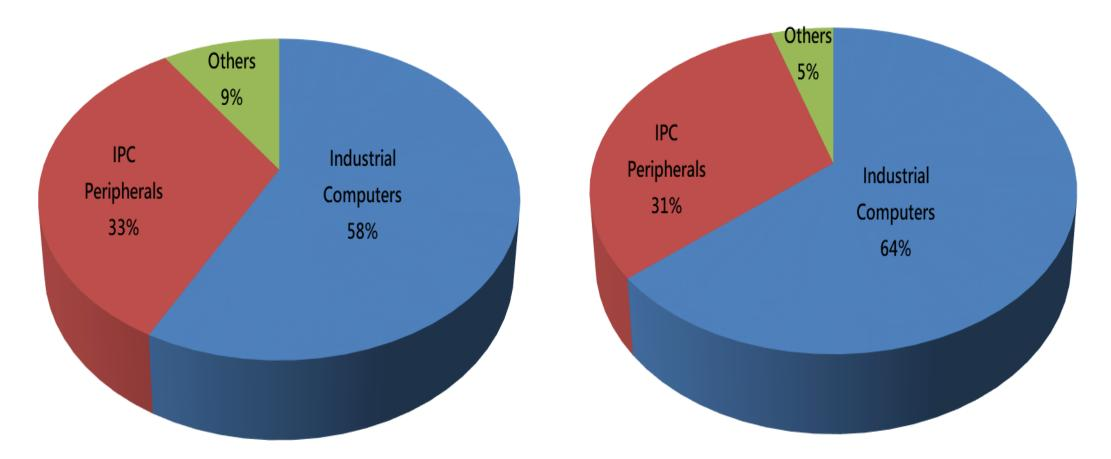


@2022 IEI Integration Corp. CONFIDENTIAL. ALL RIGHTS RESERVED

#### **Revenue by Product Lines**

#### 2022 Y

#### 2021 Y





@2022 IEI Integration Corp. CONFIDENTIAL. ALL RIGHTS RESERVED



**IEI ESG** 

9

#### **IEI's ESG Guideline**

"Environmental protection, employee health and safety, and social participation fulfill corporate social responsibility and the pursuit of business continuity"



- Environmental policy
- Carbon reduction
  management
- Green procurement
- Environmental sustainability education
- Supply chain management
- Energy and waste management

iEi



- Product and service liability
- Ensuring confidentiality of customer information
- Customer relationship maintenance
- Green products



**Employee** 

- Employee compensation and benefits
  - Labor rights
  - Employment environment
  - Competency management
  - Labor relation
  - Education & training

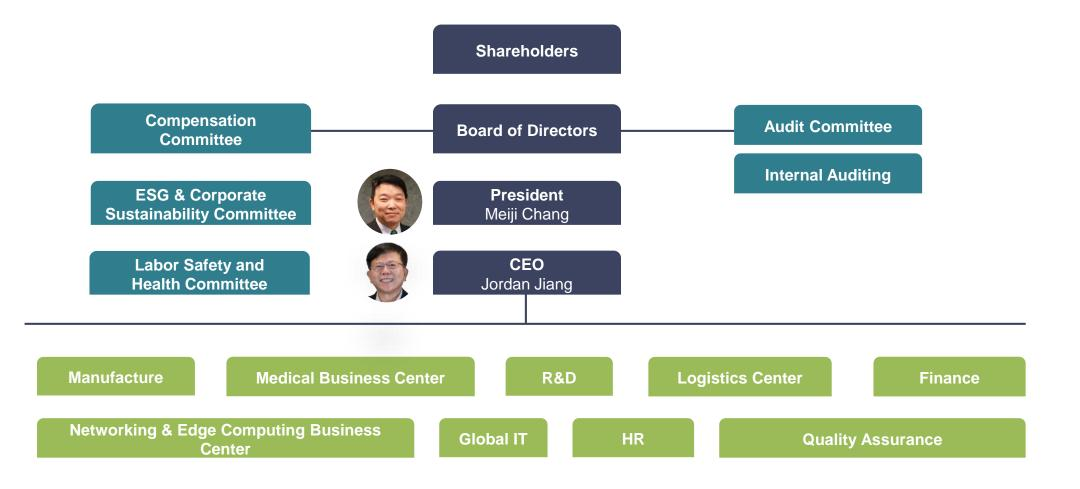


- Social care
- Community involvement
- Charitable activities
- Corporate image



- Regulations compliance
- Information transparency
- Internal control
- Stakeholder communication

#### **Corporate Governance**



## **Green Product Design Management**







#### **Green materials**

- RoHS II
- RoHS China
- REACH
- United States "TSCA" regulation
- Taiwan EPA
- Conflict Free Minerals Policy
- EU Deca-BDE, PFOS and DMF

#### **Green Packaging**

- EU Packaging and Packaging Waste Directive 94/62/EC -
- Total of Pb, Cd, Hg, Hexavalent Cr shall not exceed than 100mg/kg(ppm)

#### Product Recycling

Waste Electrical and Electronic Equipment (WEEE) Directive









# **Environmental Responsibility**

IEI plans to reduce CO2 emissions by 4% in 5 years.

- Operation guidelines related to environmental protection management, environmental management systems (ISO 14001)
- Energy saving appliance replacement, and tracking CO2 emissions
- Reduce electric consumption by using LED lights and inverter air conditioners throughout the company



# **Supply Chain Management**

IEI has a skilled supply chain management team that proactively uses advanced ERP tools to help customers gain a competitive edge.

We ensure that our customers can reduce their TCO (Total Cost of Ownership) with the following criteria:



## **Employees and Social Care**

## Social participation

- Charity event engagement
- Cash/material donations





#### Employee development & retention

- Employee training
- Performance appraisal
- Employee welfare system (insurance, retirement system)

#### Employee health and safety

- Annual employee health checks
- Occupational health training
- Sporting competitions/classes/club





Donations to Huashan Social Welfare Foundation



01

# **Thanks for your attention**

# IEI.Integration Corp.

Create the Intelligent Life, Beyond Your Imagination

1 01 0 1 00 011 010